

PI Sector Comparison 2016/17

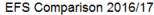
University of Edinburgh Careers Service 2018-07-26

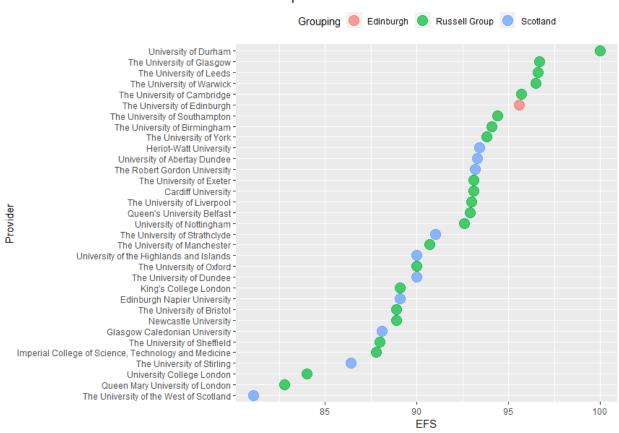
School: Informatics

This report gives the percentage of full-time, UK domiciled, first-degree graduates in employment or further study (EFS) or highly skilled employment or further study (HSEFS), using data from the 2016/17 DLHE survey.

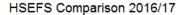
It compares Edinburgh with Russell Group and Scottish universities at subject level, using the most appropriate JACS code groupings possibleⁱ. Results based on less than 20 individuals have been removed.

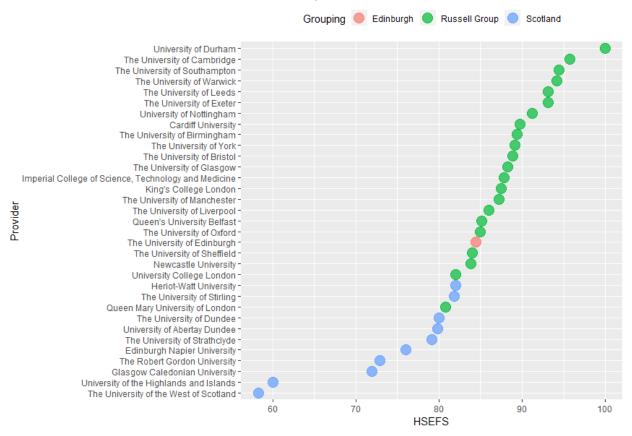
Employment or Further Study





Highly Skilled Employment or Further Study





1. School level

Russell Group	Population	EFS	HSEFS
University of Durham	20	100.0	100.0
The University of Glasgow	61	96.7	88.3
The University of Leeds	29	96.6	93.1
The University of Warwick	88	96.5	94.2
The University of Cambridge	94	95.7	95.7
The University of Edinburgh	46	95.6	84.4
The University of Southampton	73	94.4	94.4
The University of Birmingham	86	94.1	89.4
The University of York	64	93.8	89.1
Cardiff University	62	93.1	89.7

The University of Exeter	29	93.1	93.1
The University of Liverpool	45	93.0	86.0
Queen's University Belfast	266	92.9	85.1
University of Nottingham	76	92.6	91.2
The University of Manchester	88	90.7	87.2
The University of Oxford	20	90.0	85.0
King's College London	64	89.1	87.5
Newcastle University	119	88.9	83.8
The University of Bristol	38	88.9	88.9
The University of Sheffield	52	88.0	84.0
Imperial College of Science, Technology and Medicine	50	87.8	87.8
University College London	53	84.0	82.0
Queen Mary University of London	105	82.8	80.8

Scotland	Population	EFS	HSEFS
The University of Glasgow	61	96.7	88.3
The University of Edinburgh	46	95.6	84.4
Heriot-Watt University	65	93.4	82.0
University of Abertay Dundee	105	93.3	79.8
The Robert Gordon University	62	93.2	72.9
The University of Strathclyde	70	91.0	79.1
The University of Dundee	30	90.0	80.0
University of the Highlands and Islands	22	90.0	60.0
Edinburgh Napier University	182	89.1	76.0
Glasgow Caledonian University	162	88.1	71.9
The University of Stirling	23	86.4	81.8
The University of the West of Scotland	137	81.1	58.3

ⁱ Note that the results presented here are based on data taken from HEIDI Plus, with School comparisons generated using approximate mappings based on JACS code groupings. For that reason the results will not exactly match results based on our own internal DLHE data.